The Nebraska Lied Main Street Program provides this nominal charge design assistance to property owners in officially designated Main Street project areas. The renderings and notations on these sheets are only conceptual views of the project site and are based on the information supplied to the design staff. Should obscured architectural details or problems be revealed, the local Main Street manager should be notified and consulted.General notes are provided as a guideline for preservation and revitalization techniques and are generally based on the Secretary of the Department of Interior's Standards for Historic Preservation. A copy of this publication may be viewed at the local project manager's office. For further information regarding incentive tax credits or issues regarding clarification of the Secretary of the Interior's Standards call the Nebraska State Historic Preservation Office of the Nebraska Historical Society. For more detailed technical assistance of product information, the state Main Street office has compiled lists of architects, engineers, preservation consultants, contractors, and product manufacturers who have expressed an interest in the Main Street Program. Since the Nebraska Lied Main Street Program is unable to endorse these entities, it is recommended that the building owners thoroughly check all references before engaging such contacts. These resource lists may be obtained through the local community manager's office. The work here takes no specific consideration of local building codes, fire ordinances, municipal zoning codes, and items relevant to the federal "Americans with Disabilities Act." Wherever pertinent these regulations always will supercede the intentions of the conceptual proposal illustrated here. Where applicable, all work must be approved by the local Main Street design review committee.



**Image 1. Existing Streetscape:** The Creative Teacher store is located on the north half of a two-story brick building situated on the east side of the 2000 block of Central Avenue. The block face consists of a continuous row of storefronts dating from the late 19th to early 20th Centuries, even though some of the original storefronts have been altered in misguided efforts to "modernize." The building in which the Creative Teacher store is located is located toward the north (left) end of the block, adjacent to a three-story recently-remodeled building to the north and a one-story building to the south.





**Image 2. Existing Condition:** The Creative Teacher store is located in the north (left) half of the building pictured. The existing storefront has textured glass transom windows across its entire width and a metal canopy suspended above the storefront door and display window, but below the transom windows.

**Image 3. Retractable Awning:** This example installation of a retractable awning—proposed in the design options presented on the following sheets—illustrates the extended position of the awning, as well as the typical mounting condition of the awning on the façade (source: www.sunbrella.com).





 Nebraska Lied Main Street

 P0. Box 83107

 Lincoln, NE 68501-3107

 Phone: 402.323.7337

j.

dir

under the



The Nebraska Lied Main Street Program provides this nominal charge design assistance to property owners in officially designated Main Street project areas. The renderings and notations on these sheets are only conceptual views of the project site and are based on the information supplied to the design staff. Should obscured architectural details or problems be revealed, the local Main Street manager should be notified and consulted.General notes are provided as a guideline for preservation and revitalization techniques and are generally based on the Secretary of the Department of Interior's Standards for Historic Preservation. A copy of this publication may be viewed at the local project manager's office. For further information regarding incentive tax credits or issues regarding clarification of the Secretary of the Interior's Standards call the Nebraska State Historic Preservation Office of the Nebraska Historical Society. For more detailed technical assistance of product information, the state Main Street office has compiled lists of architects, engineers, preservation consultants, contractors, and product manufacturers who have expressed an interest in the Main Street Program. Since the Nebraska Lied Main Street Program is unable to endorse these entities, it is recommended that the building owners thoroughly check all references before engaging such contacts. These resource lists may be obtained through the local community manager's office. The work here takes no specific consideration of local building codes, fire ordinances, municipal zoning codes, and items relevant to the federal "Americans with Disabilities Act." Wherever pertinent these regulations always will supercede the intentions of the conceptual proposal illustrated here. Where applicable, all work must be approved by the local Main Street design review committee.



**Image 4.** Awning Fabric Sample: The fabric used for awnings depicted in Options 1.1 through 1.3 is Sunbrella's "Erin Green" (#4600).



**Image 5. Signboard:** This signboard (shown also in Image 7) utilizes Artisan and Times New Roman fonts.




**Image 7. Option 1.2:** A new retractable awning (refer to Image 3) is installed above the storefront display window and below the transom windows. A new signboard (see Image 5) is mounted above the transom windows. New bronze-colored metal double hung windows are installed on the second story.



**Image 6. Option 1.1:** A full-width fixed awning is installed above the storefront door and display window, shielding the transom windows. Signage is appliquéd to the awning valance. Three fixed awnings are installed on the new bronze-colored metal double hung windows on the second story.



**Image 8.** Option 1.3: A full-width fixed awning is installed above the storefront door and display window, shielding the transom windows. Vinyl signage is appliquéd to the storefront window. New bronze-colored metal double hung windows are installed on the second story.



## Design assistance for: **The Creative Teacher** Joyce M. Abood Trust 2027 Central Avenue Kearney, NE 68847

Produced under the direction of: **Nebraska Lied Main Street** P.O. Box 83107 Lincoln, NE 68501-3107 Phone: 402.323.7337 Fax: 402.323.7349



The Nebraska Lied Main Street Program provides this nominal charge design assistance to property owners in officially designated Main Street project areas. The renderings and notations on these sheets are only conceptual views of the project site and are based on the information supplied to the design staff. Should obscured architectural details or problems be revealed, the local Main Street manager should be notified and consulted.General notes are provided as a guideline for preservation and revitalization techniques and are generally based on the Secretary of the Department of Interior's Standards for Historic Preservation. A copy of this publication may be viewed at the local project manager's office. For further information regarding incentive tax credits or issues regarding clarification of the Secretary of the Interior's Standards call the Nebraska State Historic Preservation Office of the Nebraska Historical Society. For more detailed technical assistance of product information, the state Main Street office has compiled lists of architects, engineers, preservation consultants, contractors, and product manufacturers who have expressed an interest in the Main Street Program. Since the Nebraska Lied Main Street Program is unable to endorse these entities, it is recommended that the building owners thoroughly check all references before engaging such contacts. These resource lists may be obtained through the local community manager's office. The work here takes no specific consideration of local building codes, fire ordinances, municipal zoning codes, and items relevant to the federal "Americans with Disabilities Act." Wherever pertinent these regulations always will supercede the intentions of the conceptual proposal illustrated here. Where applicable, all work must be approved by the local Main Street design review committee.



Image 9. Awning Fabric Sample: The fabric used for awnings depicted in Options 2.1 through 2.3 is Sunbrella's "Jockey Red" (#4603).



Image 10. Signage: The lettering, which could be either cut or cast metal, is mounted directly on the brick façade above the transom windows. The font for this signage, also depicted in Image 12, is RomanT.




**Image 12.** Option 2.2: A new retractable awning (refer to Image 3) is installed above the storefront display window and below the transom windows. New signage (see Image 10) is mounted above the transom windows. New bronze-colored metal double hung windows are installed on the second story.



Image 11. Option 2.1: A full-width fixed awning is installed above the storefront door and display window, shielding the transom windows. Signage is appliqued to the awning valance. Three fixed awnings are installed on the new bronze-colored metal double hung windows on the second story.



**Image 13.** Option 2.3: A full-width fixed awning is installed above the storefront door and display window, shielding the transom windows. Vinyl signage is appliqued to the storefront window. New bronze-colored metal double hung windows are installed on the second story.



# **The Creative Teacher** Joyce M. Abood Trust 2027 Central Avenue Kearney, NE 68847

Fax: 402.323.7349 **Nebraska Lied Main Street** P.O. Box 83107 Lincoln, NE 68501-3107 Phone: 402.323.7337 F the



The Nebraska Lied Main Street Program provides this nominal charge design assistance to property owners in officially designated Main Street project areas. The renderings and notations on these sheets are only conceptual views of the project site and are based on the information supplied to the design staff. Should obscured architectural details or problems be revealed, the local Main Street manager should be notified and consulted.General notes are provided as a guideline for preservation and revitalization techniques and are generally based on the Secretary of the Department of Interior's Standards for Historic Preservation. A copy of this publication may be viewed at the local project manager's office. For further information regarding incentive tax credits or issues regarding clarification of the Secretary of the Interior's Standards call the Nebraska State Historic Preservation Office of the Nebraska Historical Society. For more detailed technical assistance of product information, the state Main Street office has compiled lists of architects, engineers, preservation consultants, contractors, and product manufacturers who have expressed an interest in the Main Street Program. Since the Nebraska Lied Main Street Program is unable to endorse these entities, it is recommended that the building owners thoroughly check all references before engaging such contacts. These resource lists may be obtained through the local community manager's office. The work here takes no specific consideration of local building codes, fire ordinances, municipal zoning codes, and items relevant to the federal "Americans with Disabilities Act." Wherever pertinent these regulations always will supercede the intentions of the conceptual proposal illustrated here. Where applicable, all work must be approved by the local Main Street design review committee.



Image 14. Awning Fabric Sample: The fabric used for awnings depicted in Options 3.1 through 3.3 is Sunbrella's "Burgundy" (#4631).



Image 15. Signboard: This signboard (shown also in Image 17) utilizes PaddingtonSC font and two symbolic apple icons for embellishment.




**Image 17.** Option 3.2: A new retractable awning (refer to Image 3) is installed above the storefront display window and below the transom windows. A new signboard (see Image 15) is mounted above the transom windows. New bronze-colored metal double hung windows are installed on the second story.



Image 16. Option 3.1: A full-width fixed awning is installed above the storefront door and display window, shielding the transom windows. Signage is appliqued to the awning valance. Three fixed awnings are installed on the new bronze-colored metal double hung windows on the second story.



**Image 18.** Option 3.3: A full-width fixed awning is installed above the storefront door and display window, shielding the transom windows. Vinyl signage is appliquéd to the storefront window. New bronze-colored metal double hung windows are installed on the second story.



# **The Creative Teacher** Joyce M. Abood Trust 2027 Central Avenue Kearney, NE 68847

Fax: 402.323.7349 **Nebraska Lied Main Street** P.O. Box 83107 Lincoln, NE 68501-3107 Phone: 402.323.7337 F



The Nebraska Lied Main Street Program provides this nominal charge design assistance to property owners in officially designated Main Street project areas. The renderings and notations on these sheets are only conceptual views of the project site and are based on the information supplied to the design staff. Should obscured architectural details or problems be revealed, the local Main Street manager should be notified and consulted.General notes are provided as a guideline for preservation and revitalization techniques and are generally based on the Secretary of the Department of Interior's Standards for Historic Preservation. A copy of this publication may be viewed at the local project manager's office. For further information regarding incentive tax credits or issues regarding clarification of the Secretary of the Interior's Standards call the Nebraska State Historic Preservation Office of the Nebraska Historical Society. For more detailed technical assistance of product information, the state Main Street office has compiled lists of architects, engineers, preservation consultants, contractors, and product manufacturers who have expressed an interest in the Main Street Program. Since the Nebraska Lied Main Street Program is unable to endorse these entities, it is recommended that the building owners thoroughly check all references before engaging such contacts. These resource lists may be obtained through the local community manager's office. The work here takes no specific consideration of local building codes, fire ordinances, municipal zoning codes, and items relevant to the federal "Americans with Disabilities Act." Wherever pertinent these regulations always will supercede the intentions of the conceptual proposal illustrated here. Where applicable, all work must be approved by the local Main Street design review committee.



Image 19. Awning Fabric Sample: The fabric used for awnings depicted in Options 4.1 through 4.3 is Sunbrella's "Ocean Blue" (#4679).



Image 20. Signboard: This signboard (shown also in Image 22) utilizes Scroll font and two symbolic apple icons for embellishment. The background color of the signboard is similar to the color of brick on the façade.




Image 22. Option 4.2: A new retractable awning (refer to Image 3) is installed above the storefront display window and below the transom windows. A new signboard (see Image 20) is mounted above the transom windows. New bronze-colored metal double hung windows are installed on the second story



Image 21. Option 4.1: A full-width fixed awning is installed above the storefront door and display window, shielding the transom windows. Signage is appliqued to the awning valance. Three fixed awnings are installed on the new bronze-colored metal double hung windows on the second story.



**Image 23.** Option 4.3: A full-width fixed awning is installed above the storefront door and display window, shielding the transom windows. Vinyl signage is appliqued to the storefront window. New bronze-colored metal double hung windows are installed on the second story.



# **The Creative Teacher** Joyce M. Abood Trust 2027 Central Avenue Kearney, NE 68847

Fax: 402.323.7349 **Nebraska Lied Main Street** P.O. Box 83107 Lincoln, NE 68501-3107 Phone: 402.323.7337 F Project Code:

